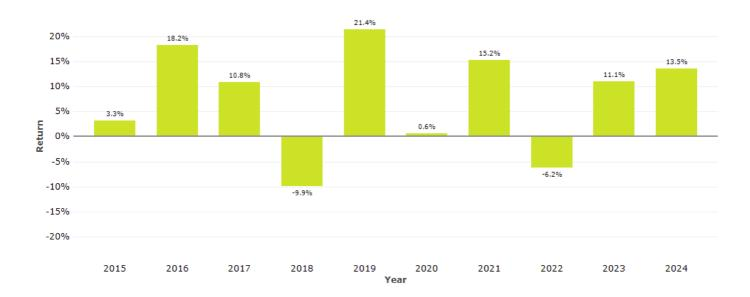


#### UK\_GBP\_ICF\_LRAGGR - Lombard Russell Aggressive Fund

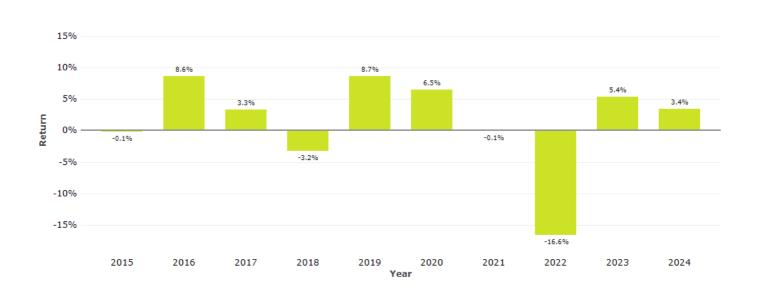


This chart shows the fund's performance as the a percentage loss or gain per year over the last 10 years

Past performance is not a reliable indicator of future performance. Markets could develop very differently in the future. It can help you to assess how the fund has been managed in the past.



#### UK\_GBP\_ICF\_LRCONS - Lombard Russell Conservative Fund

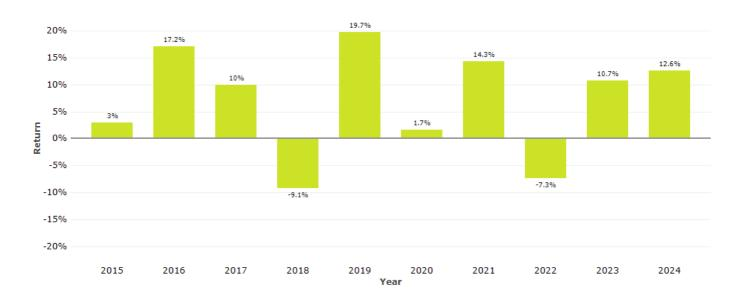


This chart shows the fund's performance as the a percentage loss or gain per year over the last 10 years

Past performance is not a reliable indicator of future performance. Markets could develop very differently in the future. It can help you to assess how the fund has been managed in the past.



#### UK\_GBP\_ICF\_LRMOAG - Lombard Russell Moderately Aggressive Fund

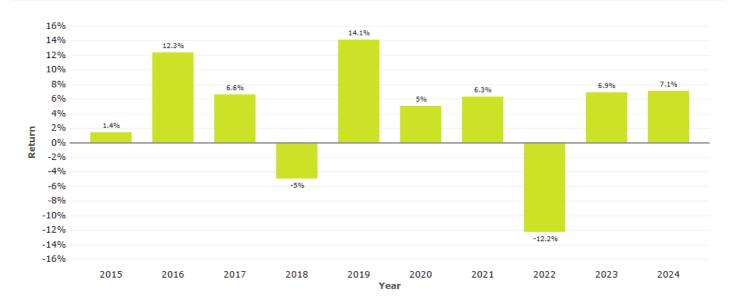


This chart shows the fund's performance as the a percentage loss or gain per year over the last 10 years

Past performance is not a reliable indicator of future performance. Markets could develop very differently in the future. It can help you to assess how the fund has been managed in the past.



#### UK\_GBP\_ICF\_LRMOCO - Lombard Russell Moderately Conservative Fund

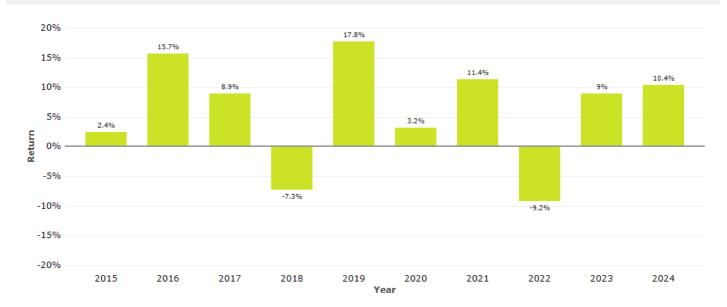


This chart shows the fund's performance as the a percentage loss or gain per year over the last 10 years

Past performance is not a reliable indicator of future performance. Markets could develop very differently in the future. It can help you to assess how the fund has been managed in the past.



#### UK\_GBP\_ICF\_LRMODE - Lombard Russell Moderate Fund

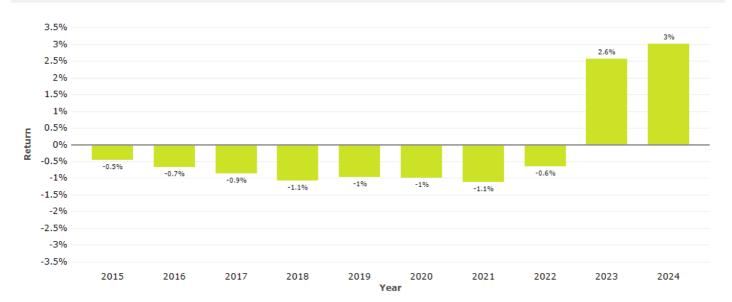


This chart shows the fund's performance as the a percentage loss or gain per year over the last 10 years

Past performance is not a reliable indicator of future performance. Markets could develop very differently in the future. It can help you to assess how the fund has been managed in the past.



#### UK\_GBP\_ICF\_LSTEUR - Lombard Short Term EUR Fund

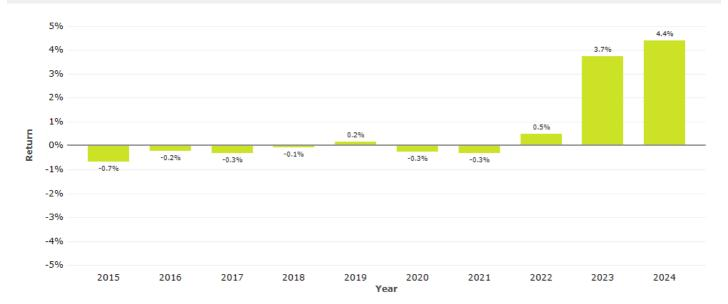


This chart shows the fund's performance as the a percentage loss or gain per year over the last 10 years

Past performance is not a reliable indicator of future performance. Markets could develop very differently in the future. It can help you to assess how the fund has been managed in the past.



#### UK\_GBP\_ICF\_LSTGBP - Lombard Short Term GBP Fund

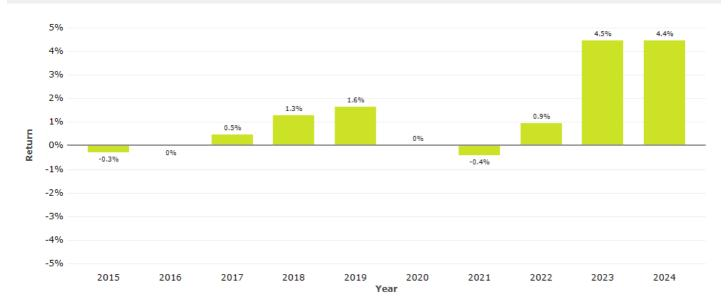


This chart shows the fund's performance as the a percentage loss or gain per year over the last 10 years

Past performance is not a reliable indicator of future performance. Markets could develop very differently in the future. It can help you to assess how the fund has been managed in the past.



#### UK\_GBP\_ICF\_LSTUSD - Lombard Short Term USD Fund



This chart shows the fund's performance as the a percentage loss or gain per year over the last 10 years

Past performance is not a reliable indicator of future performance. Markets could develop very differently in the future. It can help you to assess how the fund has been managed in the past.